

### WORK SMART | CREATE EXPERIENCE | EMBRACE GROWTH



### **Amanda Leszczuk**

Director of College and Career Counseling aleszczuk@mariemontschools.org

### Pam Tackett

11<sup>th</sup> & 12<sup>th</sup> Grade Counselor ptackett@mariemontschools.org

### Victoria Zaya

9<sup>th</sup> & 10<sup>th</sup> Grade Counselor vzaya@mariemontschools.org

### **STAFF**

84% of teachers have Master's degrees with an average of 17 years of experience. Pupil to teacher ratio is 13:1.

### **ENROLLMENT GRADES 9-12**

Total enrollment: 462 (eight 12th grade and seven 11th grade students attend classes at a Great Oaks Career Campus).

### **GPA/CLASS RANK**

All courses are used in computing GPA. MHS does not rank students unless they request to have it included on their transcript. Honors and AP courses are weighted one additional point.

### **GRADING SCALE**

90-100 = A 80-89 = B 70-79 = C 60-69 = D

### **COMMUNITY SERVICE**

Listed on the transcript as a course in progress, the 40-hour requirement becomes "P" once completed.

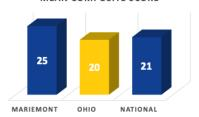
The Mariemont City School District serves over 1,700 students in a suburb east of Cincinnati as a public school district. The community includes a cross section of all socioeconomic levels and attained educational levels with the priority of educating our students and preparing them for post-secondary education. Our district focuses on a strong academic program while encouraging experiential learning for students through innovative master classes and a four-day intersession. Students are supported as they research their individual interests. Disciplinary matters are internal school issues. Our policy is to exclude commentary on school discipline matters.

Mariemont High School has been named a *Blue Ribbon School* four times. 87% of our students participate in our 60 <u>clubs/activities</u>. MHS complies with the NACAC'S Code of Ethics and Professional Practices. The academic year is two traditional semesters with seven 50-minute class periods beginning at 8:30 a.m. and ending at 3:25 p.m.

### ACT

CLASS OF 2023 96% OF STUDENTS TESTED

#### MEAN COMPOSITE SCORE



# PSAT/NMSQT

CLASS OF 2023 93% of 11<sup>TH</sup> GRADE TESTED



# GRADUATION REQUIREMENTS

Subject Area	<b>Credits</b>
English	4
Mathematics	4
Science	3
Social Studies	3
Visual/Performing Arts	1
Health	1/2
Physical Education	1/2
Electives	5
Total	21

More details can be found in the Course Description Guide.

# ADVANCED PLACEMENT

**TEST SUMMARY** 

- 98 AP Scholars
- 84% scored 3 or higher
- 34% of all exams scored a 4
- 20% of all exams scored a 5

## **HONORARIES**



LAUDE

70

NATIONAL

HONOR

SOCIETY

3

MER IT

COMMENDED

2

NATIONAL

MERIT

FINALIST

2

3

NATIONAL

Work Smart. Create Experience. Embrace Growth.



### WORK SMART | CREATE EXPERIENCE | EMBRACE GROWTH



### **Activities & Clubs Offered**

Activities and Clubs offered at Mariemont High School can be found here!

### HONORS/AP COURSES OFFERED

(Honors, Advanced Placement)

Art (0,2)
Computer Science (2,1)
English (2,4)
Mathematics (6,3)
Music (0,1)
Science (3,4)
Social Studies (1,4)
World Language (0,2)

Weighted grades marked "H" on transcript. No limit to the number of AP courses a student may take.

#### **HIGHEST LEVEL COURSES OFFERED**

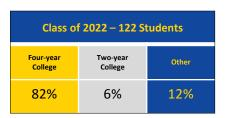
AP 2D Art • AP Art History
AP Computer Science A
AP English Lit/Lang • AP Research
Linear Algebra Honors
AP Biology • AP Chemistry
AP Environmental Science
AP Physics C • AP US Gov. & Politics
AP Spanish/Latin

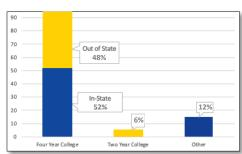
### **ADVANCED PLACEMENT TESTS**

Percent Scoring 3 or Better

Percent Scoring 3 or Better		
2D Art	100	
Art History	100	
Biology	100	
Calculus AB	36	
Calculus BC	100	
Chemistry	80	
Computer Science A	89	
English Language	87	
English Literature	100	
Environmental Science	97	
European History	80	
Government & Politics (US)	72	
Latin-Vergil	n/a	
Physics C Electricity & Magnetism	80	
Physics C Mechanics	100	
Psychology	64	
Research	n/a	
Seminar	100	
Statistics	83	
U.S. History	80	
World History	94	

### GRADUATE PLANS









### GPA DISTRIBUTIONS

	Class of 2021	Class of 2022	Class of 2023
Top 10%	4.476 – 4.704	4.535 – 4.706	4.512 – 4.696
11-20%	4.273 – 4.471	4.375 – 4.523	4.400 – 4.511
21-30%	4.116 – 4.238	4.214 – 4.366	4.279 – 4.390
31-50%	3.844 – 4.105	3.854 – 4.196	4.000 – 4.273



Hope College

Indiana University

## **COLLEGE MATRICULATIONS**

### CLASSES OF 2020, 2021, AND 2022

American University Antioch College Arizona State University Art Academy of Cincinnati **Auburn University Baylor University** Relmont University **Bowling Green State University Butler University** California Polytechnic State University **Capital University** Catholic University of America Centre College Cincinnati State Technical and Community College Cleveland Institute of Music Clemson University **Colby College College of Charleston** College of Wooster Colorado School of Mines **Davidson College Denison University** Eastern Illinois University **Eastern Kentucky University Elon University Emerson College** Florida Gulf Coast University Florida State University Franklin College Furman University Georgia Institute of Technology **Grand Valley State University** 

Indiana University-Purdue University Indianapolis Jacksonville University John Carroll University Kent State University Kenvon College Lipscomb University Loyola University Chicago Marietta College Miami University Michigan State University Mount St. Joseph University Northeastern University Northern Kentucky University Ohio University **Ohio Wesleyan University** Otis College of Art and Design **Purdue University Rhodes College** Rose-Hulman Institute of Technology San Diego State University Savannah College of Art and Design Sewanee University **South Dakota State University Texas Christian University** The Ohio State University Transvivania University Tusculum University University of Alabama University of Arizona **University of Cincinnati** University of Cincinnati (Blue Ash) University of Cincinnati (Clermont) University of Colorado, Boulder

University of Dayton

University of Denver University of Florida University of Georgia University of Kansas University of Kentucky University of Louisville University of Mississippi University of New Hampshire University of North Carolina - Chapel Hill University of North Carolina - Charlotte University of Pittsburgh **University of South Carolina** University of Tampa **University of Tennessee** University of the Cumberlands University of Virginia University of Wisconsin U.S. Air Force Academy Vassar College Villanova University Virginia Polytechnic Institute and State University Viterbo University Wake Forest University Washington University in St. Louis

Wellesley College West Virginia University Wittenberg University Wright State University Xavier University



Work Smart. Create Experience. Embrace Growth.

**Grinnell College** 

**Hondros College** 

**Hood College** 

Heidelberg University